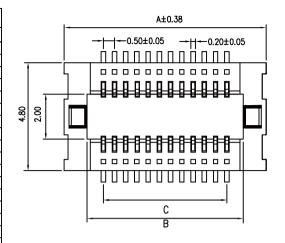
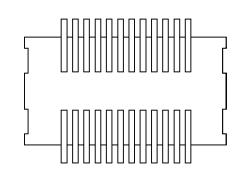
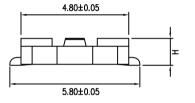
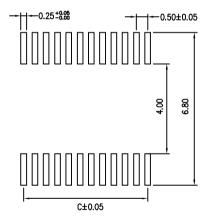
l	Dimension			
Circuits	Α	В	С	
10	5.50	3.45	2.00	
12	6.00	3.95	2.50	
14	6.50	4.45	3.00	
16	7.00	4.95	3.50	
18	7.50	5.45	4.00	
20	8.00	5.95	4.50	
22	8.50	6.45	5.00	
24	9.00	6.95	5.50	
26	9.50	7.45	6.00	
28	10.00	7.95	6.50	
30	10.50	8.95	7.00	
32	11.00	8.95	7.50	
34	11.50	9.45	8.00	
36	12.00	9.95	8.50	
38	12.50	10.45	9.00	
40	13.00	10.95	9.50	
42	13.50	11.45	10.00	
44	14.00	11.95	10.50	
46	14.50	12.45	11.00	
48	15.00	12.95	11.50	
50	15.50	13.45	12.00	
52	16.00	13.95	12.50	
54	16.50	14.45	13.00 13.50	
56	17.00	14.95	13.50	
58	17.50	15.45	14.00	
60	18.00	15.95	14.50	
62	18.50	16.45	15.00	
64	19.00	16.95	15.50	
66	19.50	17.45	16.00	
68	20.00	17.95	16.50	
70	20.50	18.45	17.00	
72	21.00	18.95	17.50	
74	21.50	19.45	18.00	
76	22.00	19.95	18.50	
78	22.50	20.45	19.00	
80	23.00	20.95	19.50	
82	23.50	21.45	20.00	
84	24.00	21.95	20.50	
86	24.50	22.45	21.00	
88	25.00	22.95	21.50	
90	25.50	23.45 23.95	22.00 22.50	
92	26.00	23.95	22.50	
94	26.50	24.45	23.00	
96	27.00	24.95	23.50	
98	27.50	25.45	24.00	
100	28.00	25.95	24.50	











Reconnended P.C.Board
Hole Layout

MATERIALS:

- (1) HOUSING: HI-TEMP.PLASTIC(94V-0)
- (2) CONTACT:

 COPPER ALLOY(t=0.2mm)
 PLATING GOLD OVER NICKEL
 SPECIFICATION:
 - (1) CURRENT RATING: 0.5A MAX
 - (2) INSULATION RESISTANCE: 1000 M MIN AT 500V DC.
 - (3) DIELECTRIC WITHSTANDING VOLTAGE: 150V(r.m.s) AC AT 0.5mA FOR 1 MINUTE
 - (4) CONTACT RESISTANCE: 50m MAX.
 - (5) OPERATING TEMPERATURE: -40℃~+105℃
 - (6) MAX. PROCESSING TEMP: 230°C FOR 30 ~ 60 SECONDS

Mated Heigh		PART NO.	Н
1.5mm -	MALE	NP0519-P05X-xxx	1.25
	FEMALE	NP0519-S10X-xxx	1.35

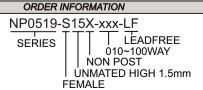


煜倫股份有限公司

www.morethanall.com







DESCRIPTION: 0.5mm Board to Board Stacked Height 1.5~3.0mm Socket Type